Home Health Nurses* in Mendocino County, CA

*Job titles used in government data sources are slightly different from the one you've chosen. This report uses data from the closest matching official classifications (listed below) as a proxy for Home Health Nurses data.

Registered Nurses

Licensed Practical and Licensed Vocational Nurses

Workforce Alliance of the North Bay



1546 First Street Napa, California 94559

Emsi Q3 2018 Data Set | www.economicmodeling.com

Contents

What is Emsi Data?	. 1
Report Parameters	. 2
Executive Summary	. 3
Supply (Jobs)	. 4
Compensation	. 7
Demand	. 8
Graduate Pipeline	10

What is Emsi Data?

Emsi data is a hybrid dataset derived from official government sources such as the US Census Bureau, Bureau of Economic Analysis, and Bureau of Labor Statistics. Leveraging the unique strengths of each source, our data modeling team creates an authoritative dataset that captures more than 99% of all workers in the United States. This core offering is then enriched with data from online social profiles, resumes, and job postings to give you a complete view of the workforce.

Emsi data is frequently cited in major publications such as The Atlantic, Forbes, Harvard Business Review, The New York Times, The Wall Street Journal, and USA Today.

The Atlantic Forbes

Harvard Business

The New York Times





Report Parameters

1 Job Title

Home Health Nurses

1 County

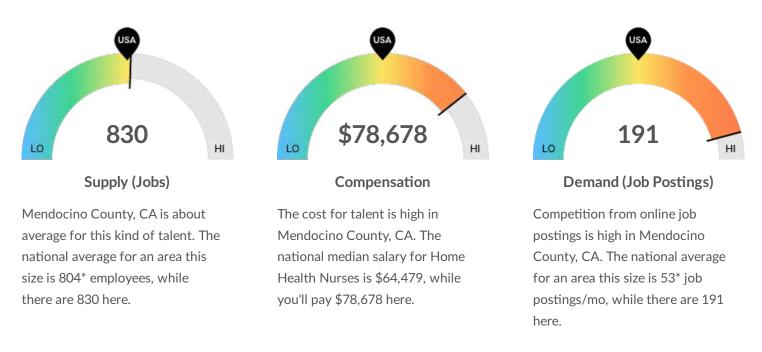
6045 Mendocino County, CA

The information in this report pertains to the chosen job title and geographical area.



Executive Summary

Aggressive Hiring Competition Over an Average Supply of Regional Talent

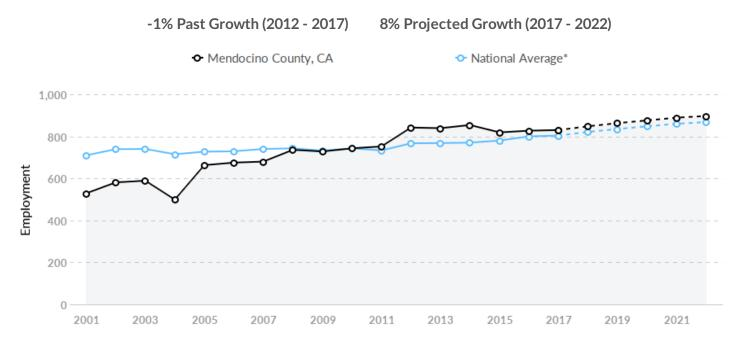


*National average values are derived by taking the national value for Home Health Nurses and scaling it down to account for the difference in overall workforce size between the nation and Mendocino County, CA. In other words, the values represent the national average adjusted for region size.

Supply (Jobs)

Supply Is About Equal to the National Average

The regional vs. national average employment helps you understand if the supply of Home Health Nurses is a strength or weakness for Mendocino County, CA, and how it is changing relative to the nation. An average area of this size would have 804* employees, while there are 829 here. The gap between expected and actual employment is expected to increase over the next 5 years.



*National average values are derived by taking the national value for Home Health Nurses and scaling it down to account for the difference in overall workforce size between the nation and Mendocino County, CA. In other words, the values represent the national average adjusted for region size.

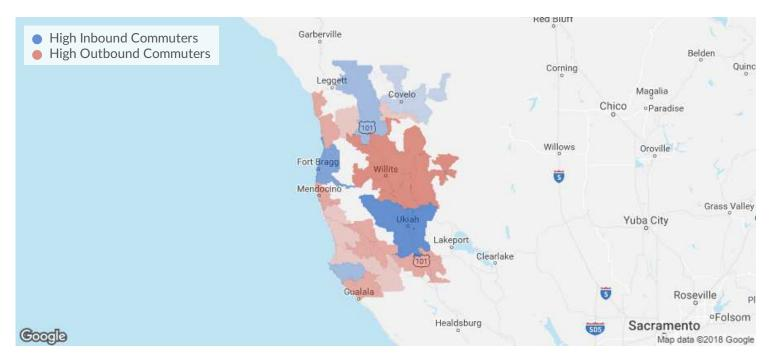
Most Talent is Found in the General Medical and Surgical Hospitals Sector

The General Medical and Surgical Hospitals industry sector employs 41% of all Home Health Nurses. Runners up are Outpatient Care Centers (15%), and Education and Hospitals (Local Government) (13%).

Supply (Jobs) - Cont.

Place of Work vs Place of Residence

Understanding where talent in Mendocino County, CA currently works compared to where talent lives can help you optimize site decisions.



Where Talent Works

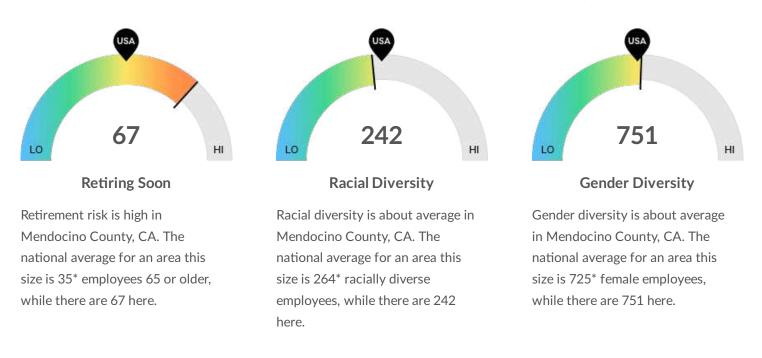
ZIP	Name	2017 Employment
95482	Ukiah, CA (in Mendoci	393
95437	Fort Bragg, CA (in Men	209
95490	Willits, CA (in Mendoc	156
95428	Covelo, CA (in Mendoc	17
95415	Boonville, CA (in Mend	<10

Where Talent Lives

ZIP	Name	2017 Workers
95482	Ukiah, CA (in Mendoci	331
95490	Willits, CA (in Mendoc	171
95437	Fort Bragg, CA (in Men	167
95470	Redwood Valley, CA (in	52
95469	Potter Valley, CA (in M	20

Supply (Jobs) - Cont.

Retirement Risk Is High, While Overall Diversity Is About Average

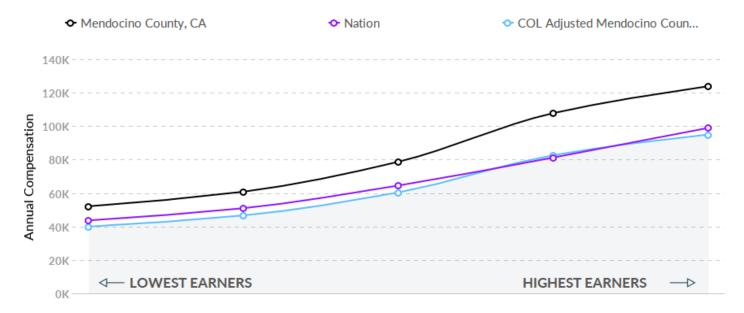


*National average values are derived by taking the national value for Home Health Nurses and scaling it down to account for the difference in overall workforce size between the nation and Mendocino County, CA. In other words, the values represent the national average adjusted for region size.

Compensation

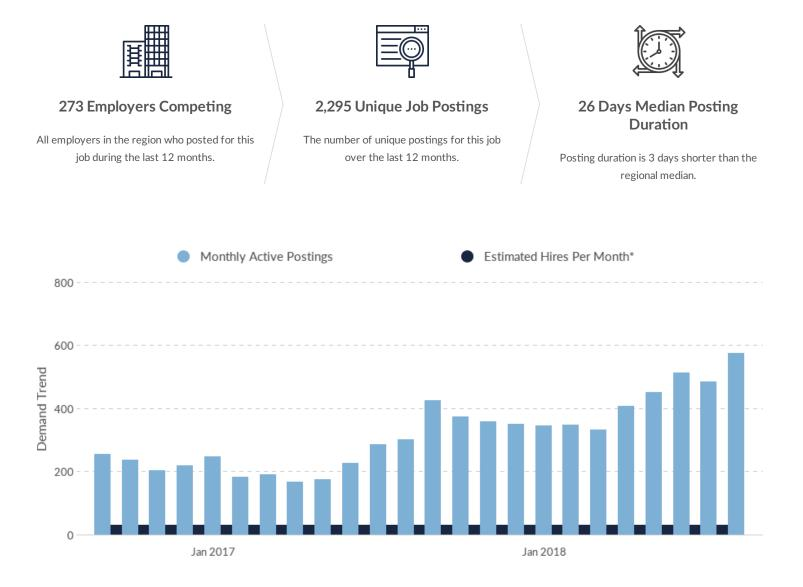
Talent Is 22% More Expensive, While the Cost of Living May Make Attraction Difficult

In 2017, the median compensation for Home Health Nurses in Mendocino County, CA is \$78,678. Based on the national median wage of \$64,479 for this position, this means you will spend about 22% more to employ Home Health Nurses here. However, their actual purchasing power will be 6% less than the national median when we adjust for regional cost of living (which is 30% higher than average). This may make it harder to attract talent to the region at this price.





Demand



*A hire is reported by the Quarterly Workforce Indicators when an individual's Social Security Number appears on a company's payroll and was not there the quarter before. Emsi uses proprietary industry staffing patterns and extrapolation to estimate hires at the occupation level and below.

Demand - Cont.

Top Companies	Unique Postings	Top Job Titles	Unique Postings
Cross Country Healthcare, Inc.	115	Registered Nurse	838
HealthTrust Workforce Solutions	98	Intensive Care Unit (ICU) Nurse	206
Nurse Recruiter	60	Travel Nurse - Medical/Surgical	166 🛑
Jackson Nurse Professionals, L	57	Labor and Delivery Nurse	140
Focus Staff Services LP	53	Travel Nurse - Cardiac Cathete	128

Graduate Pipeline

2 Schools Are Producing Graduates

Over the last 5 years, 2 schools in Mendocino County, CA produced graduates relevant to Home Health Nurses. These schools are listed below. The highest share of these graduates come from Practical Nursing, Vocational Nursing and Nursing Assistants, Other programs.

