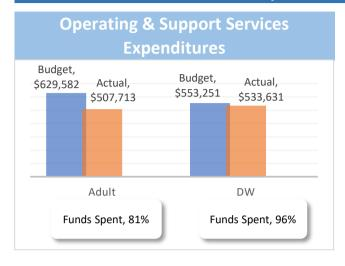
Adult / Dislocated Worker Local Dashboard

CAREERPOINT NORTH BAY

Lake, Marin, Mendocino, and Napa Counties

FY 2018-19 Q3





Leveraged Training Funds

\$217,335

Leveraged Training Funds* (10% Leveraged equals \$188,351)

Obligated Training Funds

\$115,215

Obligated Training Funds*

*Provider reported amounts for fiscal year 2018-19



- 89 New enrolled participants Adult
- **92** New enrolled participants DW

Traii	ning Cost	Per Pa	rtici	ipant	
Plan Average, \$5,886					
Plan Average	Actual			Actual	
\$2,603	Average, \$1,358			Average \$1,420	,
126	91	6	7	41	
A	Adult		DW		

68% Planned participants in training

Exit to Employment			
Adult	Exits	Planned	
69%	64 Closed & exited to date	127	
	44 Exited to employment	87	
DW	Exits	Planned	
89%	37 Closed & exited to date	93	
03%	33 Exited to employment	70	

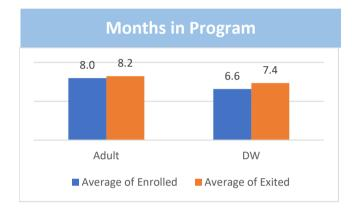
Exit to Training Related Employment			
Adult Exits			
44%	36 Received training		
44/0	16 Training related employment		
DW	Exits		
39%	18 Received training		
33/0	7 Training related employment		

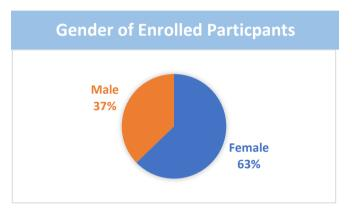
Employment in Industry Sectors

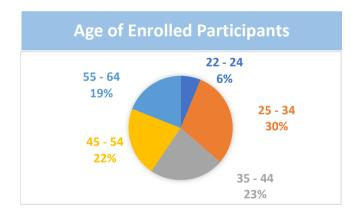
Percent of employments in priority industry sectors

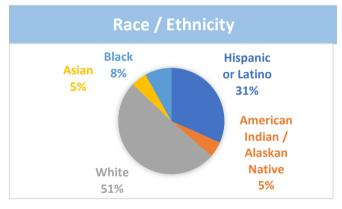
		- 1	,	1-	,	, .	
	Consti	<mark>ructio</mark> r	ı, 14%				
	Government & Public Admin, 7%						
	Health Care, 26%						
	Hospitality & Tourism, 11%						
	Manufacturing, 1%						
	Other	, 41%					
0%	%	10%	20%	30%	40%	50%	60%

Training Documentation Achieved			
Adult	Adult (credentials, certificate, etc)		
	55 Ended training services		
53%	29 Received training document		
DW	(credentials, certificate, etc)		
44%	16 Ended training services		
4470	7 Received training document		









Participant Barriers English Language Learner, 4% Disabled, 8% Offenders, 9% Single Parent, 21% Low Income, 59% 0% 20% 40% 60% 80%

Enrolled Veterans

5%

of enrolled participants are veterans